Road Transport (General) (Application of Road Transport Legislation) Declaration 2007 (No 4)

Disallowable instrument DI2007—238

made under the

Road Transport (General) Act 1999, s13 (Power to exclude vehicles, persons or animals from road transport legislation)

1 Name of instrument

This instrument is the *Road Transport (General) (Application of Road Transport Legislation) Declaration 2007 (No 4).*

2 Commencement

This instrument commences on 13 October 2007.

3 Declaration

I declare that the road transport legislation does not apply to ACT roads or road related areas used or impinged on by any competing vehicle participating in the 2007 Corsa di Mille Pini Rally (Light Car Club of Canberra) on 13 and 14 October 2007.

This declaration has effect during the competitive special stages of the event.

Indicative start times and start control close times for vehicles participating in each competitive special stage of the event are set out in the attached event itinerary.

This declaration expires on 15 October 2007.

For this declaration, the following definitions apply:

Competing vehicle means:

Any vehicle used for participating in a special stage of the event.

Event means:

The 2007 Corsa di Mille Pini Rally (Light Car Club of Canberra) on 13 and 14 October 2007.

Special stage means:

The period from the time when an event official declares a special stage active for the sponsors day, testing sessions, media day and rally competition until the time when an event official declares course control for that special stage closed.

The special stages are shown on the attached maps:

- Special Stage 1 Pipeline;
- Special Stage 2 Bluetts 1;
- Special Stage 3 Mountain Crk;
- Special Stage 4 Pierces East 1;
- Special Stage 5 Miowera;
- Special Stage 6 Sugarloaf 1;
- Special Stage 7 Pierces East II;
- Special Stage 8 Sugarloaf II;
- Special Stage 9 Bluetts 11;
- Special Stage 10 Colverwells;
- Special Stage 11 Sparrows;
- Special Stage 12 Millpost;
- Special Stage 13 Pipeline II;
- Special Stage 14 Bluetts Ill;

John Hargreaves Minister for Territory & Municipal Services 11 October 2007

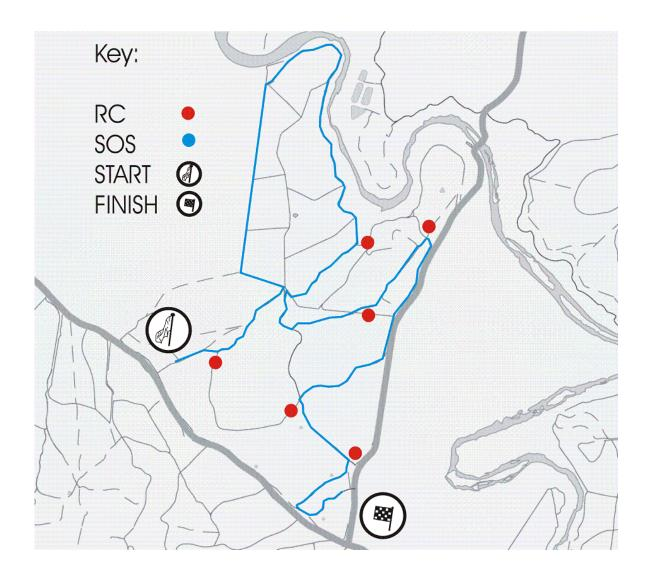




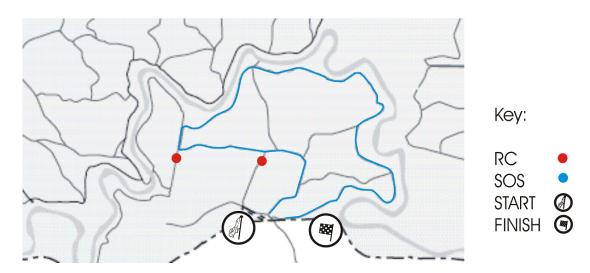
2007 Corsa di Mille Pini - Event Itinerary

тс	Stage Number & Name	Competitve Distance (km)	Liaison Distance (km)	Total Distance (km)	Service Time (h:min)	Time Allowed incl. Service (h:min)	000	00	o	0A	Car 1	Car 60	Control Closes	Average Speed (kph)
Section 1			, ,			,								
1.1	Liaison - Start	0.00	10.00	10.00	0.00	0:15	8:40	8:55	9:10	9:25	9:30	11:28	11:58	40.00
1.2	SS1 Pipeline	18.55	2.80	21.35	0:00	0:25	8:58	9:13	9:28	9:43	9:48	11:46	12:16	51.24
1.3	SS2 Bluetts I	11.50	10.00	21.50	0:00	0:25	9:26	9:41	9:56	10:11	10:16	12:14	12:44	51.60
1.4	SS3 Mountain Crk	19.82	23.00	42.82	0:25	1:10	9:54	10:09	10:24	10:39	10:44	12:42	13:12	57.09
1.5	SS4 Pierces East I	8.75	23.00	31.75	0:00	0:35	11:07	11:22	11:37	11:52	11:57	13:55	14:25	54.43
1.6	*SS5 Miowera	4.50	10.60	15.10	0:00	0:25	11:45	12:00	12:15	12:30	12:35	14:33	15:03	36.24
1.7	SS6 Sugarloaf I	41.30	18.00	59.30	1:00	2:00	12:13	12:28	12:43	12:58	13:03	15:01	15:31	59.30
1.8	Regroup In	0.00	0.00	0.00	0:00	0:30	14:16	14:31	14:46	15:01	15:06	17:04	17:34	36.24
Section 2														
2.1	Regroup Out	0.00	10.00	10.00	0:00	0:15	14:46	15:01	15:16	15:31	15:36	17:34	18:04	40.00
1.5	SS7 Pierces East II	8.75	10.01	18.76	0:00	0:25	15:04	15:19	15:34	15:49	15:54	17:52	18:22	45.02
2.3	**SS8 Sugarloaf II	41.30	31.00	72.30	0:00	1:20	15:32	15:47	16:02	16:17	16:22	18:20	18:50	54.23
2.4	SS9 Bluetts II	11.50	32.67	44.17	0:00	0:50	16:55	17:10	17:25	17:40	17:45	19:43	20:13	53.00
2.6	Parc Ferme In						17:48	18:03	18:18	18:33	18:38	20:36	21:06	48.43
	TOTAL	165.97	181.08	347.05	1:25	8:35								
тс	Stage Number & Name	Competitve Distance (km)	Liaison Distance (km)	Total Distance (km)	Service Time (h:min)	Time Allowed incl. Service (h:min)	000	00	o	Car 1	Car 60	Control Closes	Average Speed (kph)	
Section 3														
3.1	Parc Ferme Out/Service	0.00	0.05	0.05	0:25	0:30	7:30	7:50	8:15	8:30	10:28	10:58	0.60	
3.2	Service-Leg 2 Start	0.00	18.20	18.20	0:00	0:22	8:03	8:23	8:48	9:03	11:01	11:31	49.64	
3.5	SS10 Colverwells	5.85	6.29	12.14	0.00	0:15	8:28	8:48	9:13	9:28	11:26	11:56	48.56	
3.3	***SS11Sparrows	11.24	4.62	15.86	0.00	0:25	8:46	9:06	9:31	9:46	11:44	12:14	38.06	
3.4	SS12 Millpost	42.80	38.64	81.44	1:00	2:25	9:14	9:34	9:59	10:14	12:12	12:42	57.49	
3.6	SS13 Pipeline II	18.55	2.80	21.35	0:00	0:30	11:42	12:02	12:27	12:42	14:40	15:10	42.70	
3.7	SS14 Bluetts III	11.50	10.60	22.10	0:00	0:25	12:15	12:35	13:00	13:15	15:13	15:43	53.04	
3.8	Finish						12:43	13:03	13:28	13:43	15:41	16:11	49.61	
	TOTAL	89.94	81.20	171.14	1:25	4:52								
2 minute gaps	s for the entire event	255.91	262.28	518.19										
	be a maximum of 30mins	230.91	202.20	515.19										
- '														
	Lane optional refuel (5mins) Carpark optional refuel (5mins)													

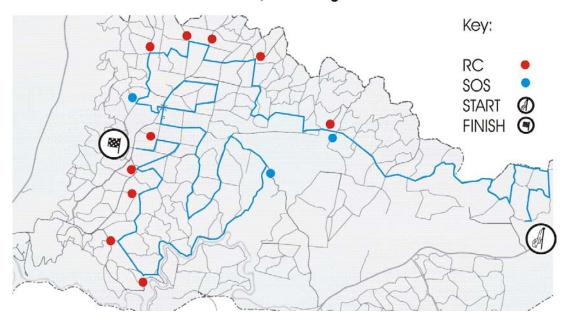
Bluetts Stage



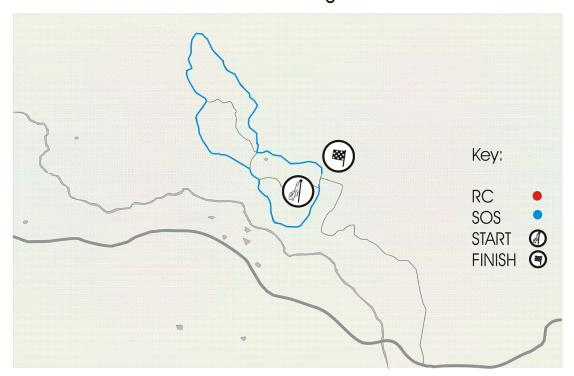
Colverwells Stage



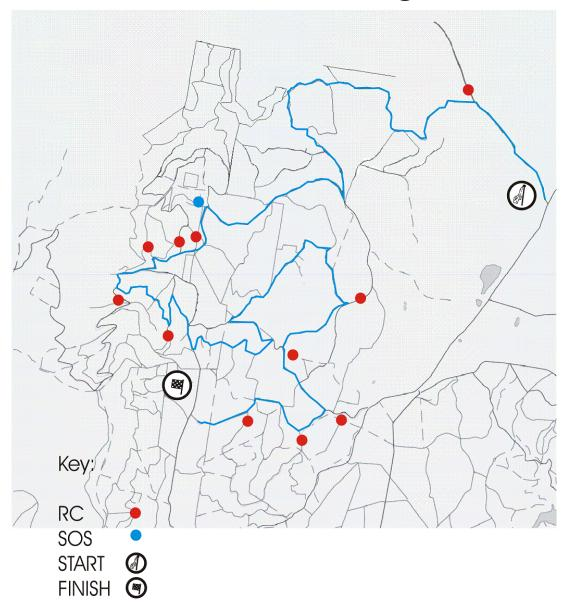
Millpost Stage



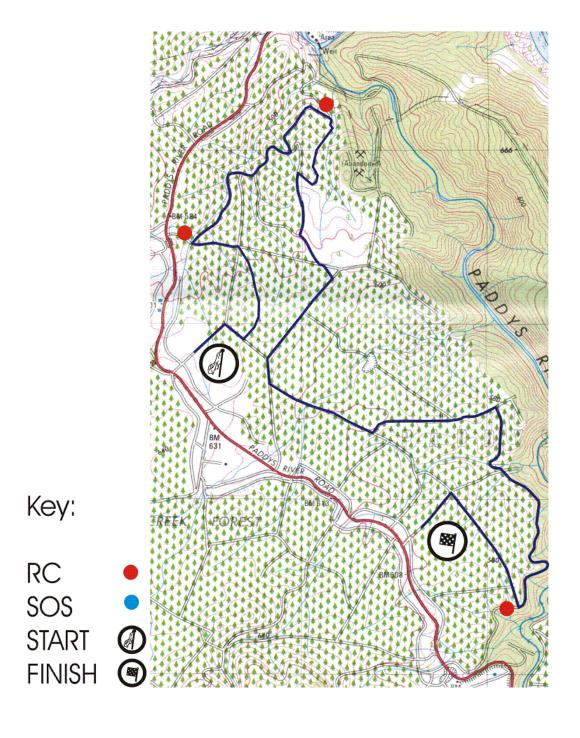
Miowera Stage



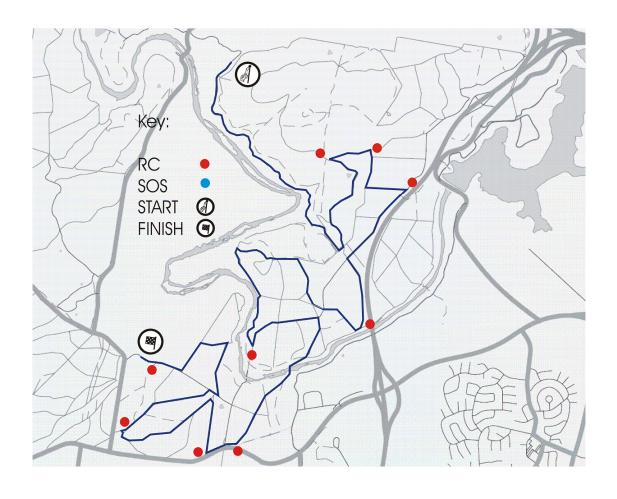
Moutain Crk Stage



Pierces East Stage



Pipeline Stage



Sparrows Stage

